

The BA654D is a second-generation, field mounting, general-purpose flow batch controller based on the successful BA550. This controller is ideal for accurately dispensing liquids, solids or components and despite its sophisticated control functions, it remains very easy to use and configure.

The backlit display is readable in all lighting conditions and the user screen may be selected so that the operator is only presented with essential process information. Displayed variables include dispensed quantity, batch setpoint, rate of dispensing and controller status. Most of the standard display screens also include a bargraph showing batch progress. A record of the total product dispensed is maintained as a grand total, together with a history of the last ten batches.

Up to nine setpoints may be pre-entered for selection by the operator when required. To simplify selection, each setpoint may be identified by a plain language name having up to sixteen alphanumeric characters. The controller can also be configured so that the operator can adjust an existing setpoint or enter a new value.

Single or two-stage control can be performed by the BA654D with a third output available to control an additional valve or pump, or even to provide three-stage control. To ensure maximum accuracy, overrun compensation may be selected to automatically minimise batching errors caused by actuator delays.

Pulse and analogue 4/20mA signals are accepted by the batch controller. All inputs are galvanically isolated allowing earthed or floating signals to be connected. Pulse inputs may be from switch contacts, a 2-wire proximity detector or a wide range of voltage sources. An easily adjustable sixteen-point lineariser will accurately correct almost any flowmeter non-linearity. The BA654D also incorporates a root-extractor so 4/20mA analogue inputs may be linear, or have a square law relationship with flow.

Separate total and rate scaling factors enable the dispensed quantity and the rate of dispensing to be displayed in the same or in different engineering units.

The three relay contact outputs may be individually configured as control or status outputs. If more are required, a factory fitted option provides three additional galvanically isolated solid state outputs.

Front panel push buttons allow the operator to start and stop the batch and to reset the controller at the end of each cycle. For applications where large or remote push buttons are required, control may be transferred to external switches with or without inhibiting the front panel controls.

Counting may be inhibited during a batch by closing an external contact. Thus product may be re-cycled whilst being heated, or the batching system may be purged without affecting the quantity dispensed.

Selectable automatic restart causes the BA654D batch controller to execute the batching operation a pre-set number of times. The delay between batches may be set between 1 second and 24 hours, thus enabling the controller to perform regular dosing and sampling operations.

Controller configuration is performed via the front panel push buttons or optional external switches. Carefully designed configuration menus lead the installer intuitively through the available functions. Configuration menus and user screens may be displayed in English, French or German.

A security link and an optional user definable four digit security code prevent accidental or unauthorised access to the configuration menus.

The enclosure, which is moulded in glass reinforced polyester (GRP), has stainless steel fittings and provides IP66 protection. A separate terminal compartment allows the instrument to be installed and terminated without exposing the instrument electronics. To further simplify installation and subsequent inspection, the terminal cable entries and the clamping screws are both forward facing.

For panel mounting applications the BA658C provides the same batching facilities as the BA654D but is housed in a 144×72 mm DIN enclosure. A complementary range of intrinsically safe models is also available.

BA654D

Flow batch controller

General purpose

- Easy to use
- High contrast display with backlight
- Pulse or 4/20mA current source input
- 3 or 6 outputs
- 9 selectable batch setpoints
- IP66 field mounting GRP enclosure with separate terminal compartment
- 3 year guarantee



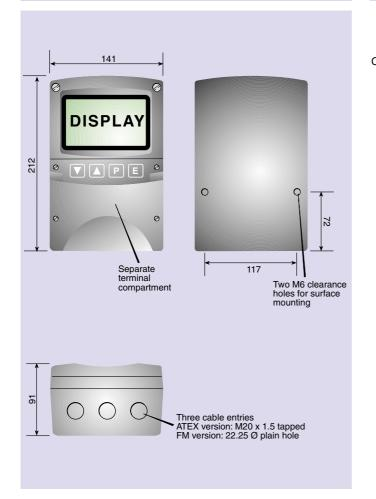
BEKA associates Ltd. Old Charlton Rd. Hitchin, Hertfordshire, SG5 2DA, U.K. Tel. (01462) 438301 Fax (01462) 453971 e-mail sales@beka.co.uk www.beka.co.uk

SPECIFICATION			Flow alarm			
Power supply Voltage Current	20 to 36V dc. 95mA max		Closes when the rate of dispensing falls below a pre-entered value. Also causes batch controller to pause. <i>Reset status</i>			
Pulse Inputs Switch contact	Linear or via 16 point lineariser		Closes when controller is reset and opens when batch is started.			
Closed Open	Less than 100Ω Greater than $1k\Omega$		Batch status Opens when batch is started and closes when batch is complete.			
Proximity detector	2-wire NAMUR		Pulse output Scaled output proportional to total			
Magnetic pick-off	40mV peak to peak min		volume dispensed. Frequency 4 Hz max.			
Voltage pulse (low)	Less than 1V	Front panel push buttons				
Low High	Greater than 3V; 30V max.	Start	Energises Control 1			
Voltage pulse (high Low High) Less than 3V Greater than 10V; 30V max.	Stop	During a batch de-energises Control 1, 2 & 3 causing the batch to pause.			
Open collector Closed	Less than $2k\Omega$	Reset	Resets the batch display to zero or to the batch setpoint if the controller is counting down.			
Open	Greater than $10k\Omega$	Menu	Provides access to four functions if they			
Frequency Switch contact All other pulse I/P	100Hz maximum 9 5kHz maximum	WEILU	are enabled: Select pre-entered batch setpoint Adjust batch setpoint View size of last 10 batches			
4/20mA input Function	From current source Linear or root extracting	Security	Configuration menu			
Voltage drop Accuracy at 20°C Linear	0.6V at 20mA 0.3 % of span	Operator menu	May be protected by an optional four digit code.			
	±16 μA at input ±0.3 % of span t Less than 0.025%/°C 2Hz maximum	Configuration menu	s Protected by external link or switch, plus optional four digit code.			
Inhibit	Linking terminals 18 & 20 prevents input signal being counted.	Environmental Operating temp Storage temp	-20 to +60°C -40 to 85°C			
Display		Humidity	To 95% @ 40°C			
Size	86.5 mm x 45 mm LCD	Enclosure EMC	Front IP66 In accordance with EU			
Backlight 6 selectable operate	Green or	-	Directive 89/336/EEC .			
screens showing		Immunity	No error for 10V/m field strength between 150kHz and 1GHz.			
combinations of:	Digital & bargraph display of quantity dispensed. Batch setpoint	Emissions	Complies with the requirements for Class B equipment.			
	Rate of dispensing Status of control outputs Batch controller status	Mechanical	See page 147 for enclosure & terminal details.			
Outputs	Three single pole relay contacts.	Terminals Weight	Screw clamp for 0.5 to 1.5 mm ² cable. 1.6 kg			
Rating	250V; 5A; 1.25kVA ac 30V; 5A; 150W dc	Accessories				
	Reactive loads must be suppressed.	Additional outputs	Three configurable galvanically isolated, single pole solid state dc switch outputs.			
Switching time	0.2s max	Stainless legend	Rating: 30V; 100mA dc Stainless steel plate secured to front			
Control 1	Closes when start button is operated and opens when batched quantity equals the batch setpoint.	plate Pipe mounting kit	of instrument etched with tagging or applicational information. BA392D or BA393			
Outputs 2 & 3		HOW TO ORDER				
may be configured as:	Control 2 or Control 3 (parameters for each are individually adjustable) Closes a programmable time after Control 1 closes and open a program- mable dispensed quantity before the dispensed quantity equals the batch setpoint.	Model number	Please specify BA654D			
		Accessories Outputs 4, 5 & 6 Stainless legend plat Pipe mounting kit	Please specify if required Additional 3 solid state dc outputs e Legend required BA392D or BA393			

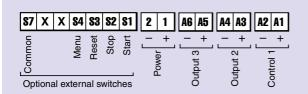
BA454D & BA654D Case and terminal information

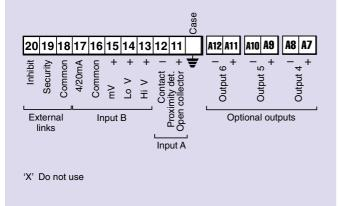
4

DIMENSIONS (mm)



TERMINAL CONNECTIONS





TR Automatyka S p. z o. o. ul. Lechicka 14 ; 02-156 Warszawa

Tel. (+48 022) 886 10 16 Fax. (+48 022) 846 50 37

TERMINAL DESCRIPTIONS

1 2	+ -	Power supply					
Case		For earthing t	he enclosure	е			
11 12	+ -	Proximity detector, switch contact or open collector			Input A	only one input may be used	
13 14 15 16 17	+ + - +	High voltage Low voltage mV (Magnetic Common for i 4/20mA		Input B	only on may bu		
18 19 20		Common for links Configure security link Inhibit input link			Externals Links		
S1 S2 S3 S4 S5 S6 S7		Start Stop Reset Menu Do not use Do not use Common for s	switches		Externa Switche		
A1 A2	+ -	Control 1					
A3 A4	+ -	Output 2	Outputs 2 and 3 may each be configured to have one of six				
A5 A6	+ -	Output 3	functions				
A7 A8	+ -	Output 4					
A9 A10	+ -	Output 5	If fitted optional outputs 4, 5 and 6 may each be configured to have one of six functions.				
A11 A12	+ -	Output 6					

Note:

BA654D: Control 1, Output 2 and Output 3 are relay contacts which are not polarised



www.trautomatyka.pl biuro@trautomatyka.pl